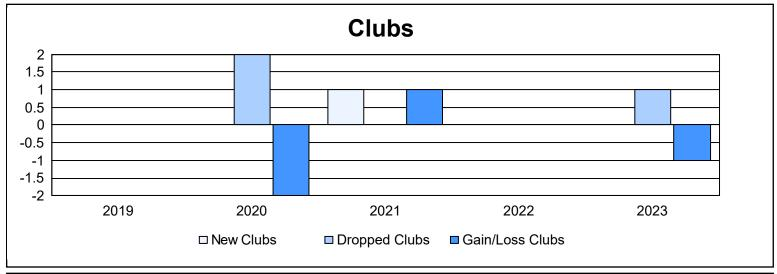
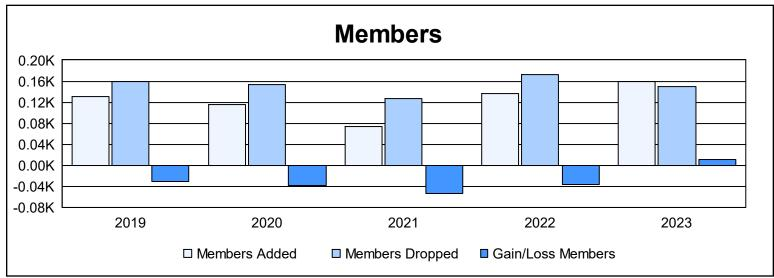
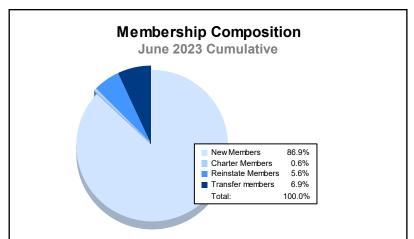
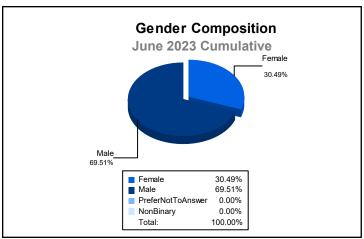
District A 4 As of June 2023 Cumulative

Year	New Clubs	Dropped Clubs	Gain/ Loss Clubs	New Members	Charter Members	Reinstate Members	Transfer Members	Total Member Added	Total Members Dropped	Gain/ Loss Members
2018-2019	0	0	0	107	1	14	8	130	160	-30
2019-2020	0	2	-2	94	1	9	11	115	154	-39
2020-2021	1	0	1	47	21	3	3	74	127	-53
2021-2022	0	0	0	115	0	7	15	137	173	-36
2022-2023	0	1	-1	139	1	9	11	160	150	10
Average	0	1	0	100	5	8	10	123	153	-30









MBR0065 Page 2 of 2 2/9/2024 1:25:53PM